





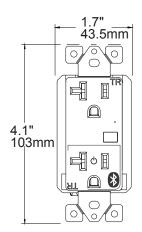


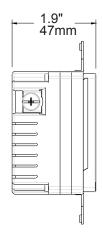
FEATURES

BMWC-L20R-4-BLE-KL is a 20A Receptacle with a built-in module that can be added to a BlueMesh network and be programmed to automatically switch loads on when occupancy is detected and off when the room becomes vacant.

PHYSICAL DIMENSIONS

Unit:inch/mm





TECHNICAL DATA

Input Voltage: AC120V Frequency: 60Hz Incandescent: 1500W Standard Ballast: 1200VA Electronic Ballast: 5A Resistive: 2400W(20A)

Motor: 1 HP

Bluetooth Transmit: 100ft Max Radio Frequency: 2.4GHz ± 75MHz

Bluetooth Version: 5.0

Housing Material: UL 94-5VA

Indoor Use Only

Operating Temperature: 0°C to 55°C,

32°F to 131°F

Storage Temperature: -30°C to 85°C,

-22°F to 185°F IP Rating: IP20

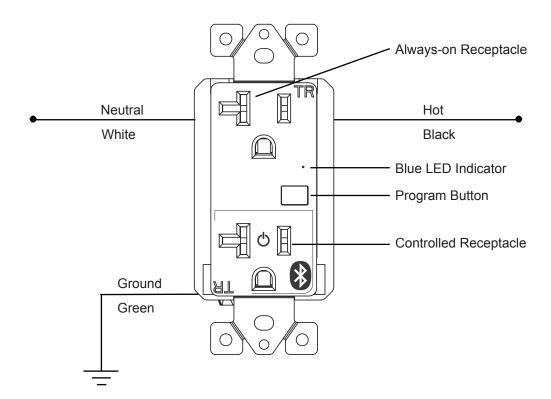
Color: Plate/White, Housing/Black

Comply to UL244A, UL1376, RoHS Safety: cULus Listed

ORDERING INFORMATION

MODEL	DESCRIPTION
BMWC-L20R-4-BLE-KL	Bluetooth Plug Load Controller

WIRING DIAGRAM



LED Indicator:

Flashes on powering on or receiving wireless commands.

Program Button:

Short press: Turn on/off Controlled receptacle.

Long press for 6 seconds: reset the controller to factory setting to be ready added by APP. You will hear gentle clicks of the relay when the controller being reset.

WARRANTY

Five year limited warranty.

Specifications subject to change without notice.